

Worcester County Administration Office 1 West Market Street, Room 1103 Snow Hill, MD 21863 Ph. 410-632-1194 Fax 410-632-3131

Email: nrice@co.worcester.md.us

Addendum # 1 Mystic Harbour Water Treatment Plant Backwash Pond Cleaning

Date of Addendum: 1/25/24

NOTICE TO ALL BIDDERS AND PLANHOLDERS

The Bid Documents for the above-referenced Project are modified as set forth in this Addendum. The original Bid Documents and any previously issued addenda remain in full force and effect, except as modified by this Addendum, which is hereby made part of the Bid Documents. Vendors will take this Addendum into consideration when preparing and submitting a bid, and shall acknowledge receipt of this Addendum in the space provided in the Bid Documents.

BID SUBMITTAL DEADLINE	
The bid submittal time has not been changed.	

1.0 – ATTACHMENTS				
Item	Description			
1.1	Mystic Harbour Water Treatment Plant Upgrades Backwash Basin Relocation – As-Build Drawings			

END OF ADDENDUM

MYSTIC HARBOUR WATER TREATMENT PLANT UPGRADES BACKWASH BASIN RELOCATION

WORCESTER COUNTY DEPT. OF PUBLIC WORKS

TENTH TAX DISTRICT, BERLIN, WORCESTER COUNTY, MARYLAND

GENERAL NOTES:

1. ALL WORK REQUIRED BY THESE DOCUMENTS (DRAWINGS AND SPECIFICATIONS) SHALL BE NEW. WHEREVER THE WORD "PROPOSED" IS USED IT IS CONSIDERED INTERCHANGEABLE WITH THE WORD "NEW" AND IS INCLUDED IN THE REQUIRED WORK.

2. ALL ELEVATIONS, TOPOGRAPHY AND ALIGNMENTS SHOWN ARE BASED UPON THE EXISTING CONDITIONS AND TOPOGRAPHIC SURVEY AND PRELIMINARY PLAT PREPARED BY FRANK LYNCH AND ASSOCIATES, DATED NOV. 2001 AND THE GRADING PLAN PREPARED BY R.D. HAND AND ASSOC., INC., DATED 10/31/01. THE ENGINEER DOES NOT WARRANT THAT THIS INFORMATION IS ENTIRELY CORRECT. AS-BUILT INFORMATION SHOWN BY JWSE, HAS BEEN PROVIDED BY THE OWNER'S CONTRACTOR. JWSE DOES NOT WARRANT THAT AS-BUILT INFORMATION PROVIDED BY OTHERS IS ENTIRELY CORRECT.

3. UNLESS OTHERWISE NOTED, ALL ELEVATIONS FOR GRAVITY, STORM AND SANITARY SEWER PIPES ARE

4. THESE DRAWINGS SHOW INFORMATION REGARDING UNDERGROUND UTILITIES WHICH EXIST ALONG THE LINES OF WORK. THE LOCATION OF UTILITIES SHOWN HAS BEEN PROVIDED FROM THE BEST AVAILABLE RECORDS AND SHALL BE VERIFIED BY THE CONTRACTOR TO HIS SATISFACTION PRIOR TO CONSTRUCTION. THE OWNER SHALL BE GIVEN NOTIFICATION BY THE CONTRACTOR PRIOR TO TEST PITTING. THE OWNER AND ENGINEER DISCLAIM ANY RESPONSIBILITY FOR THE ACCURACY OR COMPLETENESS OF SAID INFORMATION. IF THE CONTRACTOR RELIES ON SAID INFORMATION HE DOES SO AT HIS OWN RISK. THE GIVING OF THE INFORMATION ON THESE DRAWINGS DOES NOT RELIEVE THE CONTRACTOR OF HIS OBLIGATIONS TO SUPPORT AND PROTECT ALL EXISTING UTILITIES AND APPURTENANCES. SHOULD ANY EXISTING UTILITIES BE DAMAGED BY THE CONTRACTOR, THE CONTRACTOR SHALL REPAIR THE DAMAGE CAUSED, TO THE UTILITY OWNER'S SATISFACTION, AT THE CONTRACTOR'S EXPENSE

5. ALL MATERIALS AND METHODS OF CONSTRUCTION SHALL CONFORM TO THESE DRAWINGS AND SPECIFICATIONS, AND TO ALL APPLICABLE REQUIREMENTS OF WORCESTER COUNTY, WORCESTER COUNTY DEVELOPMENT REVIEW, WORCESTER COUNTY WATER AND WASTEWATER SERVICES, WORCESTER COUNTY ROADS, MARYLAND STATE HIGHWAY ADMINISTRATION, MARYLAND DEPARTMENT OF THE ENVIRONMENT, MARYLAND DEPARTMENT OF NATURAL RESOURCES, THE ARMY CORP. OF ENGINEERS AND THE FEDERAL ENVIRONMENTAL PROTECTION AGENCY, ALONG WITH ANY OTHER REGULATORY BODY THAT HAS JURISDICTION.

6. ALL DISTURBED AREAS SHALL BE SMOOTHLY GRADED TO PROVIDE POSITIVE DRAINAGE, AWAY FROM PROPOSE STRUCTURES, AND SHALL BE STABILIZED WITH TOPSOIL, SEED AND MULCH, EXCEPT IN AREAS CALLING FOR PAVING. IF SETTLEMENT OCCURS, THE AREA OF SETTLEMENT SHALL BE RESTORED TO GRADE, RESEEDED AND REMULCHED TO THE SATISFACTION OF THE OWNER AT NO ADDITIONAL COST TO THE OWNER. THE CONTRACTOR SHALL PROVIDE SEED TYPE AS SPECIFIED.

THE CONTRACTOR SHALL ASSUME ALL RESPONSIBILITY FOR ANY DEVIATIONS FROM THESE DRAWINGS AND SPECIFICATIONS.

8. THE CONTRACTOR SHALL PROVIDE NECESSARY STAKE OUT OF LINE AND GRADE FOR CONSTRUCTION.

9. THE OWNER RESERVES THE RIGHT TO AWARD OTHER CONTRACTS OR PERFORM OTHER WORK IN THE VICINITY OF WORK DESIGNATED ON THESE DRAWINGS. THE CONTRACTOR SHALL COOPERATE WITH AND COORDINATE HIS OPERATIONS WITH OTHER CONTRACTORS OR WORKMEN EMPLOYED BY THE OWNER.

10. NO INFORMATION REGARDING DEPTH TO ANY TEMPORARY OR PERMANENT GROUND WATER TABLE IS PROVIDED ON THESE DRAWINGS. THE CONTRACTOR SHALL INVESTIGATE TO HIS SATISFACTION THE SITE CONDITIONS REGARDING THE DEPTH TO GROUND WATER. GENERALLY, PIPING, TRENCH AND STRUCTURE CONSTRUCTION SHALL BE PROSECUTED IN A DEWATERED STATE, CONSISTENT WITH GOOD CONSTRUCTION PRACTICES. ALL EXCAVATIONS FOR MANHOLES AND OTHER CHAMBERS SHALL BE CONTINUALLY DEWATERED UNTIL THE BACKFILL OPERATION HAS BEEN COMPLETED. THE CONTRACTOR SHALL COORDINATE WITH THE OWNER FOR TEST PITTING.

NORMALLY REQUIRED TO COMPLETE THE PROJECT SHALL NOT RELIEVE THE CONTRACTOR OF HIS RESPONSIBILITY TO PERFORM SUCH WORK.

12. THE CONTRACTOR SHALL NOTIFY THE FOLLOWING, TWO (2) DAYS PRIOR TO BEGINNING ANY WORK SHOWN ON

D) M.H. UTILITIES CORP.

A) WORCESTER COUNTY DEPT. OF PUBLIC WORKS

B) MISS UTILITY

(800) 4

C) J. W. SALM ENGINEERING, INC.

(302) 4

(410) 641.5251 (800) 441-8355 (302) 436-7570 (410) 213-1900

13. THE CONTRACTOR SHALL BE RESPONSIBLE FOR THE MEANS AND METHODS RESULTING FROM ANY EARTH MOVING AND/OR TEMPORARY STOCKPILING OF EARTH OR OTHER MATERIALS ON SITE. STOCKPILES SITES ARE DESIGNATED BY THE ENGINEER ON THE DRAWINGS. THE CONTRACTOR SHALL BE RESPONSIBLE FOR REVISING THE SOIL EROSION AND SEDIMENT CONTROL PLAN, SHOULD THE CONTRACTOR DEVIATE FROM THESE DRAWINGS.

14. THESE DRAWINGS, THE DESIGN AND CONSTRUCTION FEATURES DISCLOSED ARE PROPRIETARY TO J. W. SALM ENGINEERING, INC. AND SHALL NOT BE ALTERED OR REUSED WITHOUT WRITTEN PERMISSION. COPYRIGHT, LATEST DATE HEREON. ANY DRAWING, REPRODUCTION, PLOT, ETC., WITHOUT A WET INK SIGNATURE AND SEAL IS NOT CERTIFIED BY J.W. SALM ENGINEERING AS TO ACCURACY AND AUTHENTICITY

15. TRENCH COMPACTION FOR ALL UTILITIES SHALL BE AS FOLLOWS:
A. FOR AREAS WITHIN THE ROAD RIGHT-OF-WAY: 95% OF MODIFIED PROCTOR DENSITY AT +/- 2% OF OPTIMUM MOISTURE CONTENT.
B. FOR NON-RIGHT-OF-WAY AREAS: 90% OF MODIFIED PROCTOR DENSITY AT +/-3% OF OPTIMUM MOISTURE CONTENT.

16. THE CONTRACTOR SHALL PRESSURE TEST AND CHLORINATE AND TEST ALL WATER MAINS IN THE PRESENCE OF WORCESTER COUNTY, IN ACCORDANCE WITH WORCESTER COUNTY STANDARDS. COPIES OF ALL TEST REPORTS, INCLUDING BACTERIALOGICAL TESTING, SHALL BE PROVIDED TO WORCESTER COUNTY. SAMPLES SHALL BE COLLECTED AND SENT FOR TESTING BY WORCESTER COUNTY.

17. THE CONTRACTOR SHALL PROVIDE CUT SHEETS FOR ALL WATER, SEWER & STORM DRAIN CONSTRUCTION. CUT SHEETS SHALL BE PREPARED BY A LICENSED SURVEYOR & PROVIDED TO THE ENGINEER FOR REVIEW, PRIOR TO INSTALLING PIPE OR STRUCTURES.

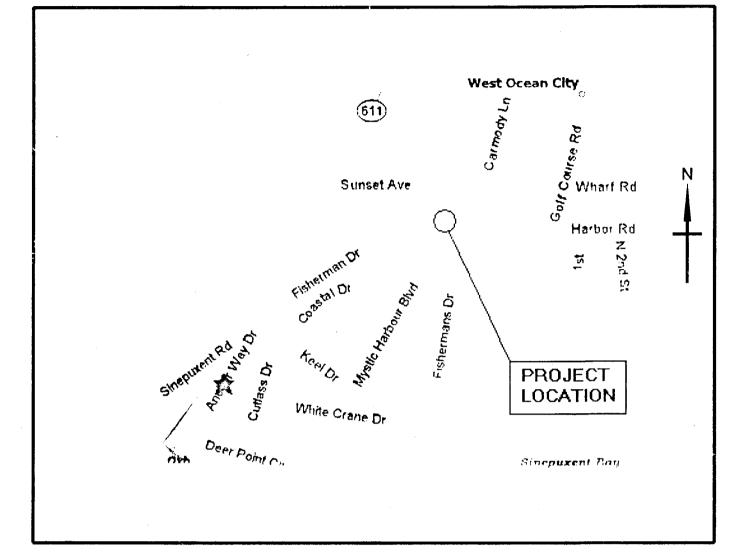
LEGEND:

EXISTING FEATURES

WATER MAIN, VALVE	EX. 16" W
GRAVITY SEWER, MANHOLE	
STORM DRAIN, MANHOLE	
RETURN WATER LINE	EX. 12" R.W.
BACKWASH LINE	EX. 10° B/W
LOT LINE	
CONTOUR	
EDGE OF PAVEMENT	
UTILITIES	E
FORCE MAIN	
FENCE	

PROPOSED FEATURES

BACKWASH LINE	P. 6" B/W (PVC)
STORM DRAIN LINE	P. 4* SD (PVC)
CONTOUR	F7



VICINITY MAP

INDEX OF DRAWINGS:

DRAWING No.:	SHEET No.:	TITLE
109-01-101	1 of 5	COVER SHEET, NOTES, LEGEND, INDEX, AND VICINITY MAP
109-01-102	2 of 5	OVERALL PLAN
109-01-103	3 of 5	WTP PARTIAL SITE PLAN
109-01-104	4 of 5	DETAILS, SUBMITTAL NOTES AND SCHEDULE
109-01-105	5 of 5	LINER PANEL LAYOUT AND DETAILS

AS-BUILT

109-01-101

COVER SHEET, NOTES, LEGEND, INDEX CONSTRUCTED IN ACCORDANCE WITH THESE PLANS ARE APPROVED BY WORCESTER COUNTY AND VICINITY MAP JWS3 WATER AND WASTEWATER SERVICES MYSTIC HARBOUR WATER TREATMENT PLANT UPGRADES BACKWASH BASIN RELOCATION JOHN'W' SALM. III REVISIONS WORCESTER COUNTY DEPT. OF PUBLIC WORKS WO. CO., WATER & WASTEWATER SERVICES J. W. SALM ENGINEERING, INC. THE WATER AND/OR SEWER FACILITIES TO BE CONSTRUCTED IN ACCORDANCE WITH THESE P.O. BOX 129, 62 NORTH DUPONT HIGHWAY PLANS ARE APPROVED BY WORCESTER COUNTY **DEPARTMENT OF PUBLIC WORKS.** SELBYVILLE, DE 19975 DRAWING No.: SCALE:

ENGINEER LICENSE No.: 19731

DIRECTOR
WO. CO., DEPARTMENT OF PUBLIC WORKS

OWNER:

WORCESTER COUNTY DEPT. OF PUBLIC WORKS

1000 SHORE LANE BERLIN, MD 21811

PHONE: 410.641.5251

APPLICANT:

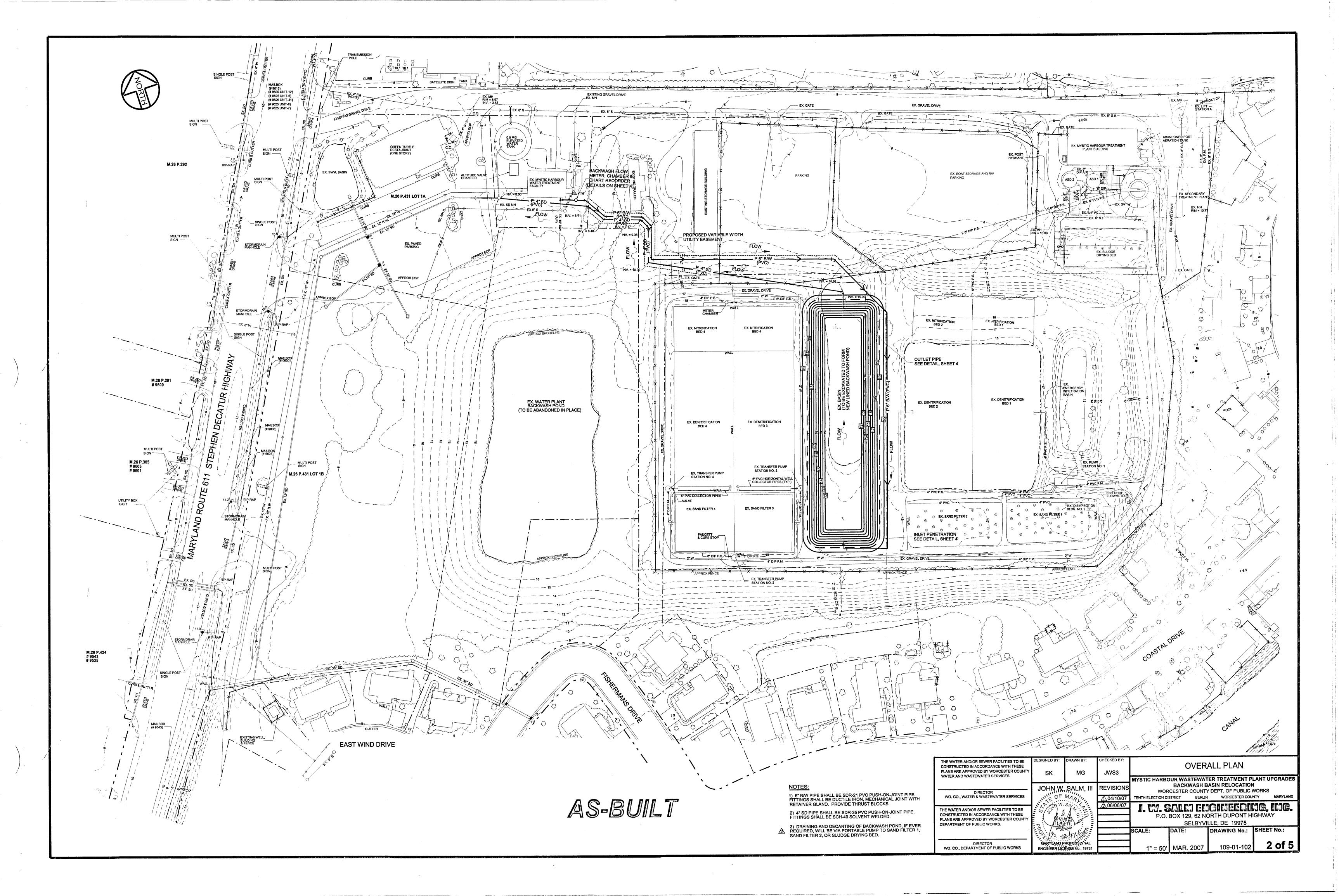
M.H. UTILITIES CORP.

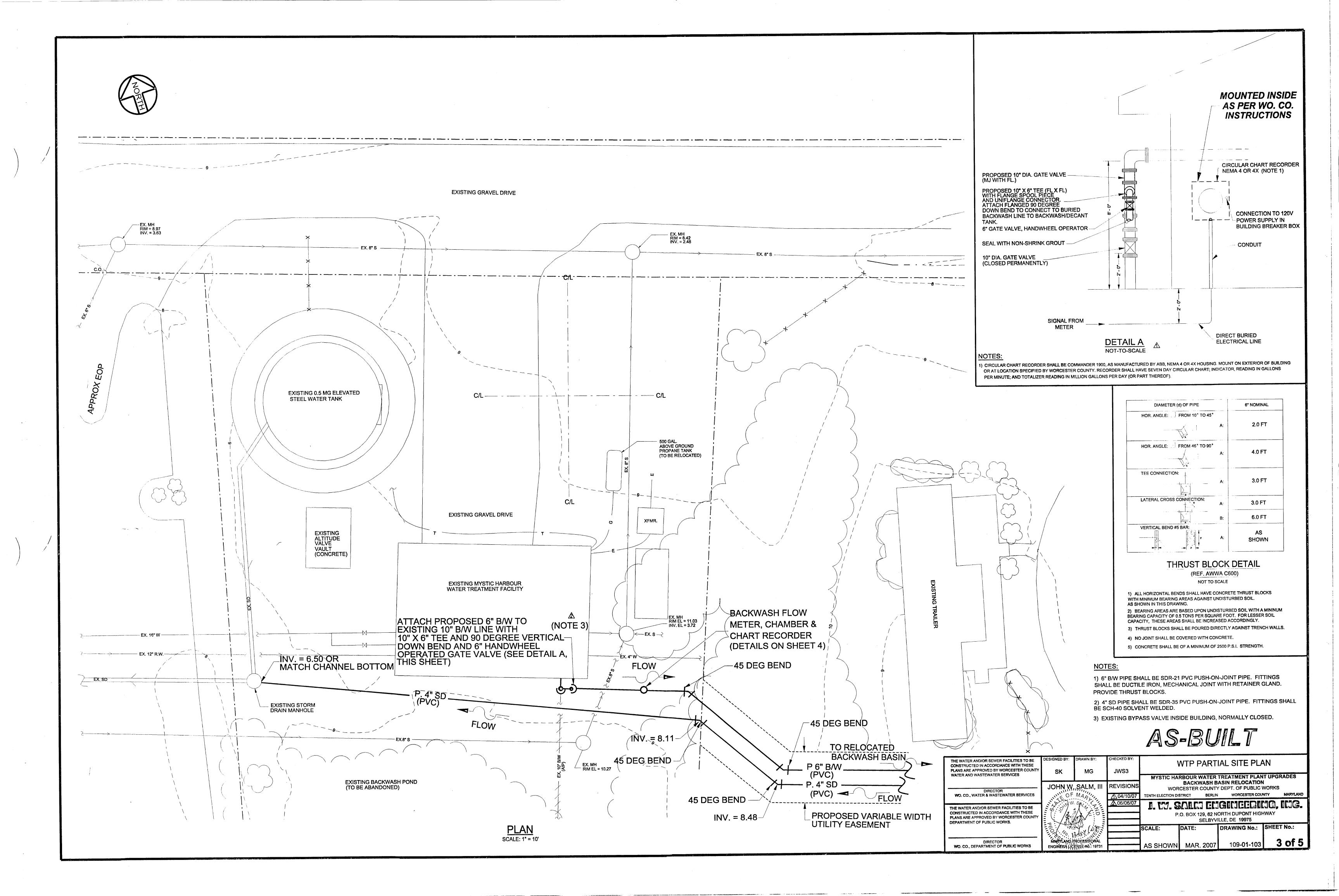
9428 STEPHEN DECATUR HWY. BERLIN, MD 21811

PHONE: 410.213.1900

ENGINEER:

P.O. BOX 129
65 NORTH DUPONT HIGHWAY
SELBYVILLE, MD 19975
PHONE: 302.436.7570





SUBMITTALS

1) SHOP DRAWINGS (SUBMIT SEVEN [7] COPIES)

A) SHOP DRAWINGS SHALL BE ORIGINAL DRAWINGS, PREPARED BY THE CONTRACTOR, SUBCONTRACTOR, SUPPLIER OR DISTRIBUTOR, WHICH ILLUSTRATE SOME PORTION OF THE WORK, SHOWING, FABRICATION, LAYOUT,

SETTING OR ERECTION DETAILS. B) PRESENT SHOP DRAWINGS IN A CLEAR AND THOROUGH MANNER. DETAILS SHALL BE IDENTIFIED BY REFERENCE TO SHEET AND DETAIL OR SCHEDULE SHOWN ON THESE DRAWINGS.

C) REPRODUCTIONS OF MARKED CONTRACT DRAWINGS WILL NOT BE ACCEPTABLE.

D) THE CONTRACTOR SHALL SUBMIT THE SPECIFIED NUMBER OF COPIES OF SHOP DRAWINGS TO THE ENGINEER FOR APPROVAL. AT THE TIME OF SUBMISSION, THE CONTRACTOR SHALL CALL TO THE ENGINEER'S ATTENTION, IN WRITING, ANY DEVIATIONS THAT THE SHOP DRAWINGS MAY HAVE FROM THE REQUIREMENTS OF THE DRAWINGS AND SPECIFICATIONS. ALL SHOP DRAWINGS SHALL BE SUBMITTED WITH AN INDEX AND A COVER LETTER MARKED EITHER "SUBMITTED AS SPECIFIED" OR "SUBMITTED AS EQUAL TO SPECIFIED".

E) EACH COPY OF THE SHOP DRAWINGS SHALL BE MARKED TO IDENTIFY ALL OPTIONS OR FEATURES THE EQUIPMENT WILL CONTAIN.

F) ALL SHOP DRAWINGS, REGARDLESS IF "SUBMITTED AS SPECIFIED" OR "SUBMITTED AS EQUAL TO SPECIFIED", SHALL BE FURNISHED WITH COMPLETE, SPECIFIC DETAILED INFORMATION FROM THE MANUFACTURER OR SUPPLIER OF THE MATERIAL OR EQUIPMENT THE CONTRACTOR PROPOSES TO FURNISH, IN WHICH THE REQUIREMENTS OF THE SPECIFICATIONS ARE CLEARLY SHOWN TO BE MET. THIS SHALL INCLUDE A POINT BY POINT COMPARISON WITH THE DETAIL REQUIREMENTS OF THE SPECIFICATIONS.

G) WHERE ANY ARTICLE IS SPECIFIED BY TRADE NAME OR NAME OF MANUFACTURER, WITH OR WITHOUT THE CLAUSE "OR EQUAL", IT IS INTENDED TO ESTABLISH THE QUALITY OF THE ARTICLE. THE CONTRACTOR MAY PROPOSE TO USE MATERIAL OR EQUIPMENT OF ANY OTHER MANUFACTURER AS AN "OR EQUAL" TO MATERIALS OR EQUIPMENT SPECIFIED.

H) SUBSTITUTION OF EQUIPMENT OR MATERIALS OTHER THAN THOSE SPECIFIED

WILL BE CONSIDERED, PROVIDING, IN THE OPINION OF THE ENGINEER, SUCH EQUIPMENT OR MATERIAL IS EQUAL TO OR BETTER THAN THAT SPECIFIED. THE DECISION OF THE ENGINEER WITH RESPECT TO APPROVAL OR DISAPPROVAL OF ANY MATERIAL OR EQUIPMENT PROPOSED TO BE SUBSTITUTED AS AN "OR EQUAL" IS FINAL. THE CONTRACTOR SHALL HAVE NO CLAIM OF ANY SORT BY REASON OF SUCH DECISION.

I) IF THE CONTRACTOR PROPOSES TO SUBSTITUTE MATERIALS OR EQUIPMENT AS AN "OR EQUAL" TO THOSE SPECIFIED, IT SHALL BE THE CONTRACTOR'S RESPONSIBILITY TO FURNISH, IN ADDITION TO THE REQUIRED INFORMATION LISTED ABOVE, A POINT BY POINT COMPARISON OF THE MATERIAL OR EQUIPMENT SPECIFIED ON THESE DRAWINGS WITH THAT PROPOSED TO BE SUBSTITUTED. THE BURDEN OF RESPONSIBILITY IN FURNISHING THIS INFORMATION IS WITH THE CONTRACTOR.

2) PRODUCT DATA (SUBMIT SEVEN [7] COPIES)

A) CLEARLY MARK EACH COPY TO IDENTIFY PERTINENT PRODUCTS OR MODELS. DELETE BY CLEARLY MARKING ALL NON-APPLICABLE INFORMATION. SHOW PERFORMANCE CHARACTERISTICS AND CAPACITIES. SHOW DIMENSIONS AND CLEARANCES REQUIRED. SHOW WIRING AND PIPING DIAGRAMS AND CONTROLS.

B) MANUFACTURER' S STANDARD SCHEMATIC DRAWINGS AND DIAGRAMS SHALL BE MODIFIED TO DELETE INFORMATION NOT APPLICABLE TO THE WORK AND BE SUPPLEMENTED TO PROVIDE INFORMATION SPECIFICALLY

C) MANUFACTURER'S CATALOG SHEETS, BROCHURES, DIAGRAMS, ILLUSTRATIONS AND OTHER STANDARD DESCRIPTIVE DATA SHALL BE CLEARLY MARKED TO IDENTIFY PERTINENT MATERIALS, PRODUCTS OR MODELS AND SHOW DIMENSIONS AND CLEARANCES REQUIRED.

3) CERTIFICATIONS (CERTIFICATES OF COMPLIANCE) (SUBMIT SEVEN [7] COPIES)

A) THE ENGINEER MAY PERMIT USE, BEFORE SAMPLING, AND TESTING OF CERTAIN MATERIALS OR ASSEMBLIES ACCOMPANIED BY CERTIFICATES OF COMPLIANCE STATING THAT SUCH MATERIALS OR ASSEMBLIES FULLY COMPLY WITH THESE DRAWINGS. THE CERTIFICATE SHALL BE SIGNED BY THE MANUFACTURER. EACH LOT OF MATERIALS OR ASSEMBLIES DELIVERED MUST BE ACCOMPANIED BY A CERTIFICATE OF COMPLIANCE IN WHICH THE LOT IS CLEARLY

B) MATERIALS OR ASSEMBLIES USED ON THE BASIS OF CERTIFICATES OF COMPLIANCE MAY BE SAMPLED AND TESTED AT ANY TIME. IF FOUND NOT IN CONFORMITY WITH THESE DRAWINGS, THEY WILL BE SUBJECT TO REJECTION WHETHER IN PLACE OR NOT.

C) THE FORM AND DISTRIBUTION OF CERTIFICATES OF COMPLIANCE SHALL BE AS APPROVED BY THE ENGINEER. D) THE ENGINEER RESERVES THE RIGHT TO REFUSE PERMISSION FOR USE OF MATERIALS OR ASSEMBLIES ON THE BASIS OF CERTIFICATES OF COMPLIANCE.

E) ALL MATERIALS USED WILL BE INSPECTED, SAMPLED AND TESTED IN ACCORDANCE WITH THESE REQUIREMENTS AND OTHERS AS SET FORTH ELSEWHERE IN THESE DRAWINGS, IN WHICH PARTICULAR REFERENCE IS MADE TO A SPECIFIC MATERIAL. UNLESS OTHERWISE DESIGNATED, TESTS WILL BE MADE IN ACCORDANCE WITH THE MOST RECENTLY PUBLISHED, CITED STANDARD, TENTATIVE OR INTERIM, METHODS OF AASHTO, ASTM, AWWA, WORCESTER COUNTY, OR OTHERS WHICH ARE CURRENT AS OF THE DATE OF ADVERTISEMENT FOR BIDS. THESE TESTS WILL BE MADE AT THE EXPENSE OF THE OWNER, UNLESS OTHERWISE SPECIFIED.

F) ACCEPTANCE TESTING BY THE OWNER AS DESCRIBED HERE AND ELSEWHERE IS NOT CONSIDERED AS A REPLACEMENT FOR CONTROL TESTING CONDUCTED BY THE CONTRACTOR OR MANUFACTURER PRODUCING MATERIALS FOR THE CONTRACTOR WHEN THE CONTRACTOR OR MANUFACTURER IS NOT PROVIDING ADEQUATE CONTROL TESTING FACILITIES ON HIS OWN BEHALF. THE ENGINEER MAY REFUSE TO CARRY OUT RESAMPLING AND TESTING OF MATERIALS WHICH HAVE BEEN SHOWN TO BE DEFECTIVE BY NORMAL SAMPLING AND TESTING ROUTINES. THE ENGINEER MAY ALSO REFUSE TO RESAMPLE AND TEST DEFECTIVE MATERIALS UNTIL AND UNLESS CORRECTIVE ACTION HAS BEEN TAKEN BY THE CONTRACTOR OR THE MANUFACTURER.

4) CONTRACTOR'S RESPONSIBILITIES

A) REVIEW ALL SUBMITTALS PRIOR TO SUBMISSION.

B) DETERMINE AND VERIFY: FIELD MEASUREMENTS, FIELD CONSTRUCTION CRITERIA, CATALOG NUMBERS AND SIMILAR DATA AND CONFORMANCE WITH DRAWINGS.

C) COORDINATE EACH SUBMITTAL WITH REQUIREMENTS OF THE WORK AND OF THE DRAWINGS.

D) CONTRACTOR'S RESPONSIBILITY FOR ERRORS AND OMISSIONS IN SUBMITTALS IS NOT RELIEVED BY ENGINEER'S REVIEW OF SUBMITTALS.

E) CONTRACTOR'S RESPONSIBILITY FOR DEVIATIONS IN SUBMITTALS FROM REQUIREMENTS OF THE DRAWINGS IS NOT RELIEVED BY ENGINEER'S REVIEW OF SUBMITTALS, UNLESS ENGINEER GIVES WRITTEN ACCEPTANCE OF SPECIFIC DEVIATIONS.

F) CONTRACTOR SHALL NOTIFY ENGINEER, IN WRITING AT TIME OF SUBMISSION, OF DEVIATIONS IN SUBMITTALS FROM REQUIREMENTS OF THESE DRAWINGS AND SPECIFICATIONS.

G) CONTRACTOR SHALL BEGIN NO FABRICATION OR WORK WHICH REQUIRES SUBMITTALS UNTIL RETURN OF SUBMITTALS WITH ENGINEER'S STAMP AND INITIALS OR SIGNATURE INDICATING REVIEW AND APPROVAL.

H) CONTRACTOR SHALL LEAVE AN 8" X 3" BLANK SPACE ON PAPER SUBMITTALS FOR THE ENGINEER'S STAMP.

5) RESUBMISSION REQUIREMENTS

A) MAKE ANY CORRECTIONS OR CHANGES IN THE SUBMITTALS REQUIRED BY THE ENGINEER AND RESUBMIT UNTIL B) REVISIONS TO SHOP DRAWINGS AND PRODUCT DATA SHALL CONSIST OF REVISED, CLEAN COPIES, AS SPECIFIED

FOR THE INITIAL SUBMITTAL. INDICATE ANY CHANGES MADE OTHER THAN THOSE REQUESTED BY THE ENGINEER. 6) ENGINEER'S DUTIES A) REVIEW SUBMITTALS WITH REASONABLE PROMPTNESS AS DETERMINED BY THE PROJECT SCHEDULE AND RETURN

TO THE CONTRACTOR WITHIN 14 DAYS OF RECEIPT AT THE ENGINEER'S OFFICE. B) ENGINEER WILL REVIEW FOR THE DESIGN CONCEPT OF THE PROJECT AND THE INFORMATION GIVEN ON THE

C) REVIEW OF SEPARATE ITEM DOES NOT CONSTITUTE REVIEW OF AN ASSEMBLY IN WHICH ITEM FUNCTIONS.

D) AFFIX STAMP AND INITIALS OR SIGNATURE CERTIFYING REVIEW OF SUBMITTAL. E) RETURN SUBMITTALS TO CONTRACTOR FOR DISTRIBUTION OR RESUBMITTAL.

F) SHOP DRAWINGS REQUIRING RESUBMITTAL SHALL BE RETURNED TO THE CONTRACTOR WITHIN 14 DAYS OF RECEIPT OF RESUBMISSION AT THE ENGINEER'S OFFICE. NO EXTENSION OF TIME OR ADJUSTMENT OF COST SHALL BE ALLOWED DUE TO REJECTION OF DEFICIENT OR INCORRECT SHOP DRAWINGS.

G) THE ENGINEER WILL REVIEW AND STAMP THE SHOP DRAWINGS IN ONE OF THE FOLLOWING WAYS:

1) ACCEPTED AS SPECIFIED

2) ACCEPTED AS EQUAL TO SPECIFIED

3) ACCEPTED AS NOTED 4) REVISE AND RESUBMIT

5) REJECTED

6) INFORMATIONAL PURPOSES ONLY H) CORRECTIONS OR COMMENTS ON THE SHOP DRAWINGS DURING THE ENGINEER'S REVIEW DO NOT RELIEVE THE CONTRACTOR FROM COMPLIANCE WITHIN THE REQUIREMENTS OF THE DRAWINGS. THE OWNER OR ENGINEER WILL NOT BE RESPONSIBLE FOR ERRORS OR OMISSIONS ON ANY DRAWINGS OR INFORMATION FURNISHED BY THE CONTRACTOR, EVEN THOUGH DRAWINGS CONTAINING SUCH ERRORS ARE INADVERTENTLY APPROVED. THE

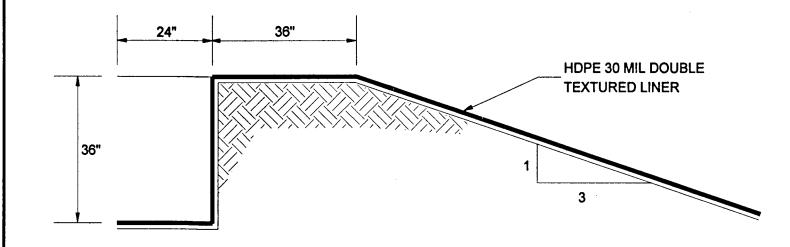
ENGINEER'S REVIEW IS ONLY FOR GENERAL CONFORMANCE WITH THE DESIGN CONCEPT OF THE PROJECT AND GENERAL COMPLIANCE WITH THE INFORMATION GIVEN ON THE DRAWINGS. THE CONTRACTOR IS RESPONSIBLE FOR CONFORMING AND CORRELATING ALL QUANTITIES AND DIMENSIONS; SELECTING FABRICATION PROCESSES AND TECHNIQUES OF CONSTRUCTION; AND IN PERFORMING THIS WORK IN A SAFE MANNER. IF THE SUBMITTAL DRAWINGS OR OTHER INFORMATION DEVIATE FROM THESE DRAWINGS, THE CONTRACTOR SHALL ADVISE THE ENGINEER OF THE DEVIATIONS, IN WRITING ACCOMPANYING THE SHOP DRAWINGS, INCLUDING THE REASONS FOR THE DEVIATIONS, AND SHALL REQUEST A DEVIATION FROM THESE DRAWINGS.

7) CUT SHEETS

A) CUT SHEETS SHALL BE PREPARED BY THE CONTRACTOR'S LICENSED SURVEYOR.

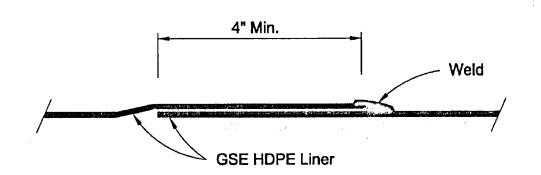
B) CUT SHEETS SHALL BE CHECKED BY THE CONTRACTOR FOR ACCURACY. C) CUT SHEETS SHALL BE SUBMITTED TO THE ENGINEER FOR REVIEW.

D) NO CONSTRUCTION SHALL BE PERFORMED PRIOR TO THE ENGINEER'S REVIEW.

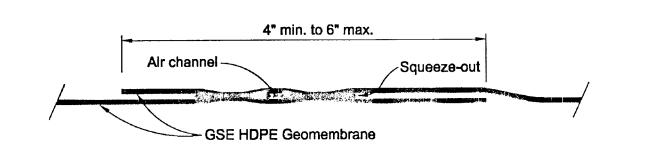


TYPICAL ANCHOR TRENCH (3:1 SLOPE)

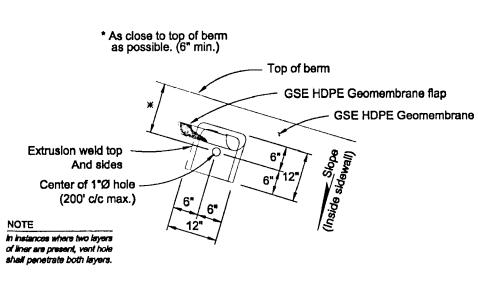
Not to Scale



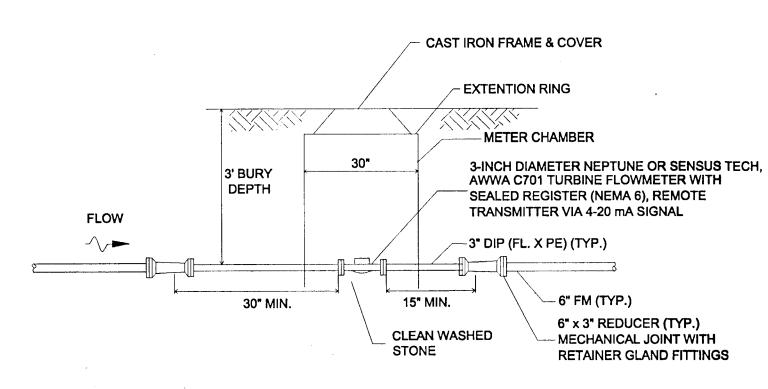
Typical Fillet Extrusion Weld



Typical Hot Wedge Double Track Fusion Weld



Vent Pocket Detail



METER CHAMBER DETAIL

GSE HDPE Geomembrane 3/4" Stainless steel banding GSE HDPE Geomembrane Extrusion weld to HDPE pipe or apply a sillcone or other selected sealant to non weldable sleeve ends 1/4"x1 1/2" Gasket Pipe Penetration Seal (Vertical or horizontal)

Not to scale

SUBMITTALS SCHEDULE:

	SHOP DRAWINGS	CERTIFICATIONS	PRODUCT DATA
HDPE 30 MIL DOUBLE TEXTURED LINER	X	Х	Х
PVC SEWER PIPE & FITTINGS		X	X
HANDWHEEL OPERATED GATE VALVE	X	Х	Х
THRUST BLOCK	X	X	

SUBMIT TO THE ENGINEER, SHOP DRAWINGS, PRODUCT DATA AND CERTIFICATIONS FOR ITEMS LISTED IN THE FOLLOWING TABLE:

THE WATER AND/OR SEWER FACILITIE	S TO BE	DESIGNED BY:	DRAWN BY:	CHECKED BY:				
CONSTRUCTED IN ACCORDANCE WITH PLANS ARE APPROVED BY WORCESTE WATER AND WASTEWATER SERVICES	R COUNTY	SK	MG	JWS3	DETAILS,	SUBMITTAL	NOTES AND	SCHEDULE
WATER AND WASTEWATER SERVICES	` <u></u>					MYSTIC HARBOUR WATER T		
DIRECTOR		JOHN, W	SALM, III	REVISIONS			ASIN RELOCATIO ' DEPT. OF PUBLIC	
WO. CO., WATER & WASTEWATER SE	ERVICES	JINE OF	AAL	1 04/10/07	TENTH ELECTION DI	STRICT BERLIN	WORCESTER COL	UNTY MARYLAND
THE WATER AND/OR SEWER FACILITIES CONSTRUCTED IN ACCORDANCE WITH PLANS ARE APPROVED BY WORCESTE DEPARTMENT OF PUBLIC WORKS.	THESE	W SX 12 P				BOX 129, 62 NO	ORTH DUPONT HI LLE, DE 19975	
		= 0/: 1/3	July 1: OF 3		SCALE:	DATE:	DRAWING No.:	SHEET No.:
DIRECTOR WO. CO., DEPARTMENT OF PUBLIC W	NORKS		ROFESSIONAL ENSE No.: 19731		AS SHOWN	MAR. 2007	109-01 -104	4 of 5

AS-BUILT

